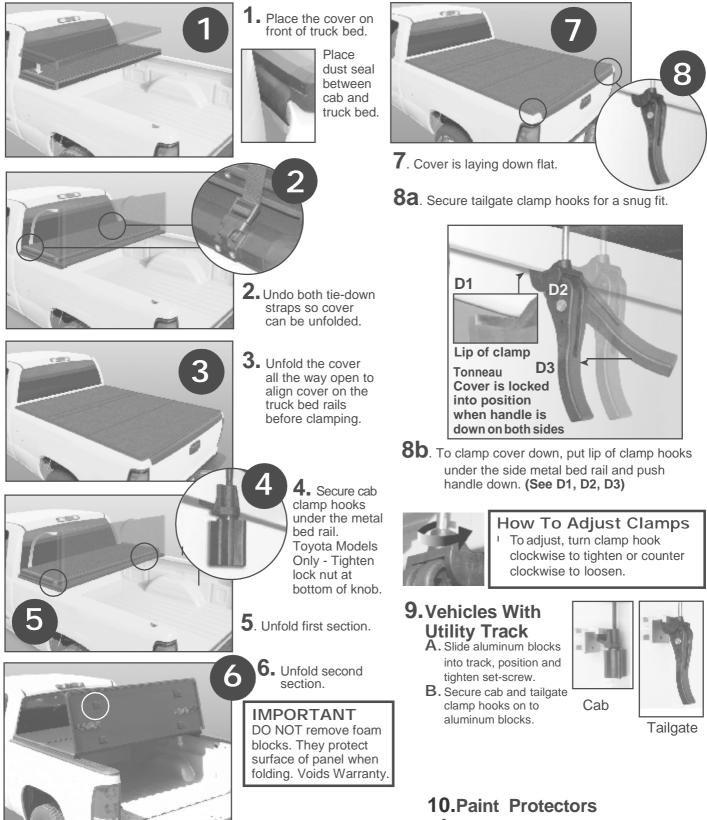
## Hard Tri-Fold Tonneau Installation Instructions




A.Apply to inside metal bed rail at each latch location


## Hard Tri-Fold Tonneau Installation Instructions

## Seal Instruction

**11a.** For below seal you received



 The seal on above photo (L), put it on tailgate door. (As the photo shows below)



② Another seal put on the clamp to avoid any scratches happen while touching the car body.




11b. For below seal you received



Put on this seal on bulkhead if it is not flat, to make the bulkhead can full contact with the tonneau cover.

## 12. Brackets installation



If your truck carries an over-rail type Bed Liner and you do not want to remove it, you can install these 4 brackets directly on the Bed Liner for clamping at appropriate positions. (as the figure shows below)

